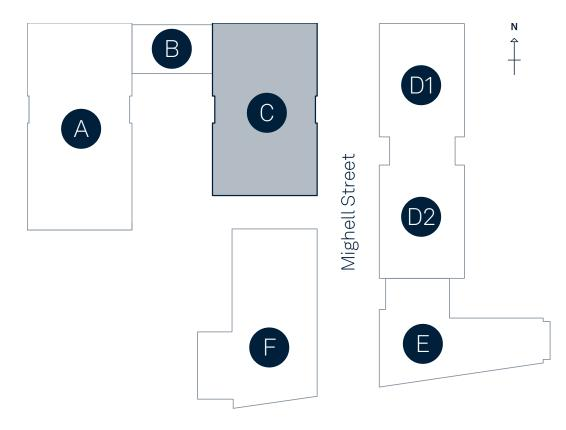
Three Neptune Square Block C

Office and Leisure building



Area: Ground floor

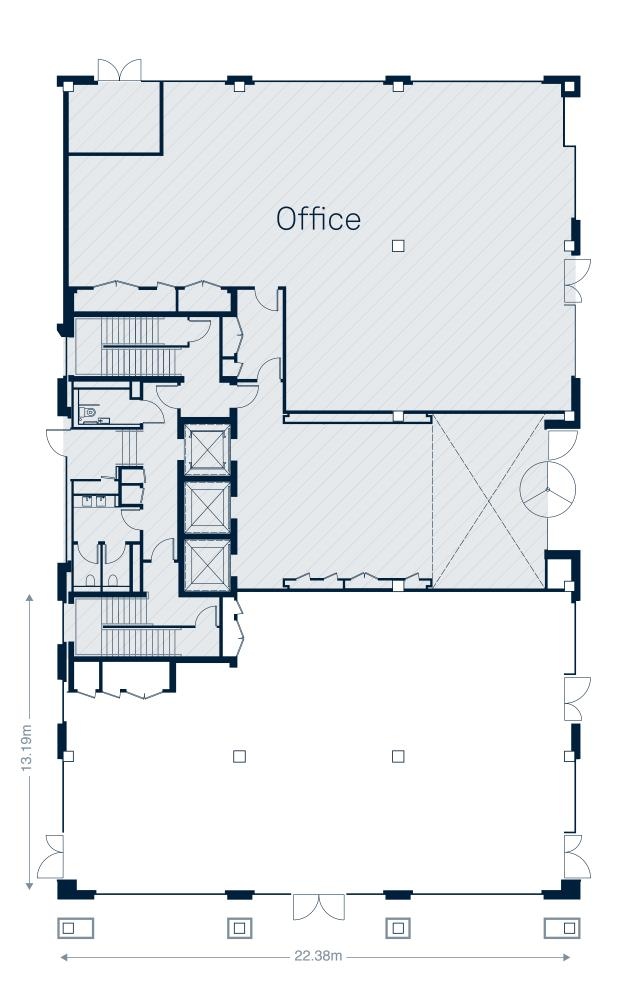
Floor to Ceiling Height:

4,200mm-4,250mm (*Structural Slab Level to Concrete Soffit)

EDWARD STREET QUARTER

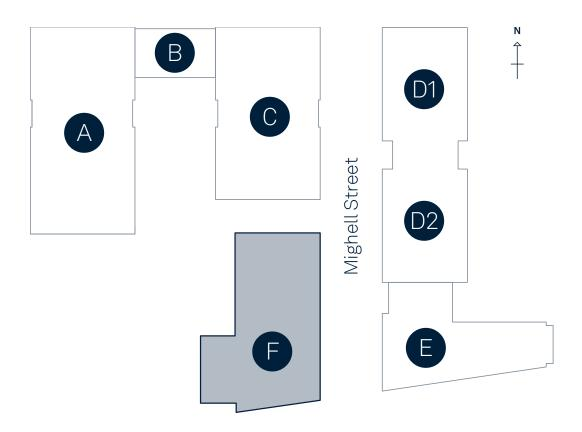


2,813ft² 261m²



39 Edward Street Block F, Lower Mighell St

Residential and Office/Leisure building



Area:

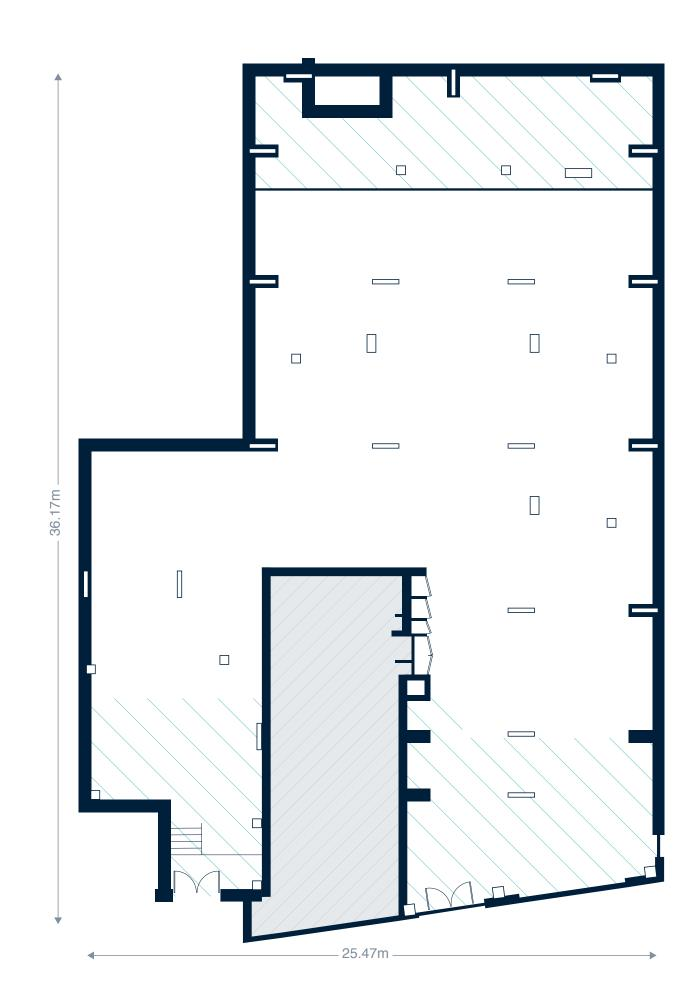
Lower Mighell St floor

Floor to Ceiling Height:

3,400mm (*Structural Slab Level to Concrete Soffit) 3,050mm (in hashed Northern section) 3,650mm (in the hashed Southern section)

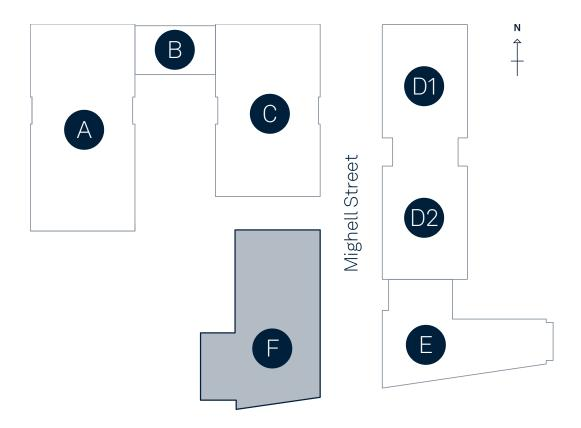
EDWARD STREET QUARTER

7,225ft² 671m²



40 Edward Street Block F, Upper Mighell St

Residential and Office/Leisure building



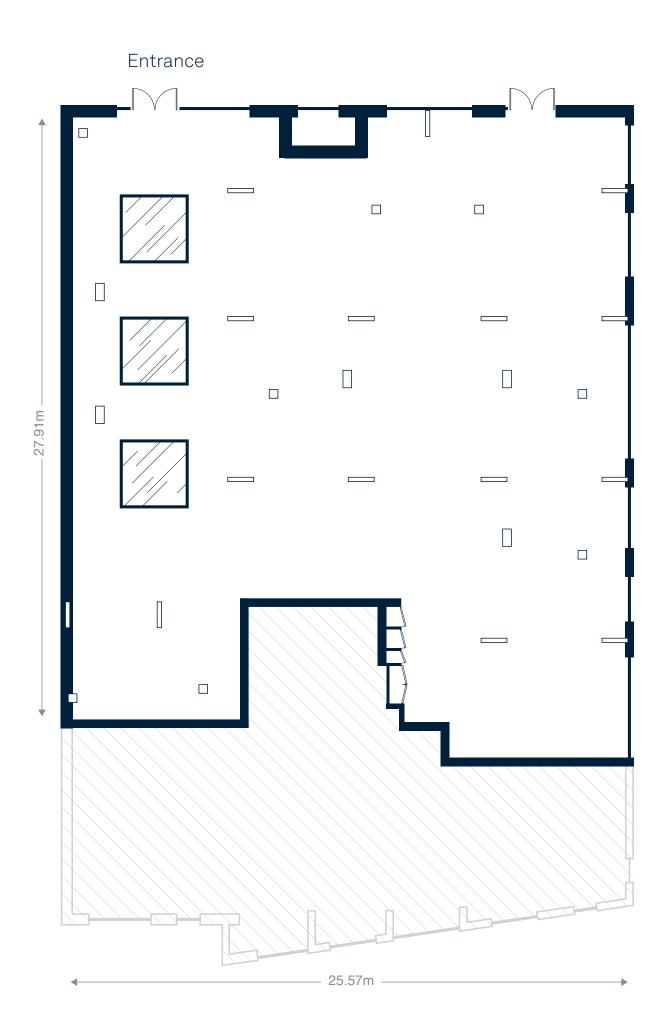
Area:

Upper Mighell St floor

Floor to Ceiling Height:

3,650mm (*Structural Slab Level to Concrete Soffit)

EDWARD STREET QUARTER



7,255ft² 674m²

41 Edward Street Block E

			7		7 N
]	B	C		D1	<u> </u>
			Mighell Street] [D2	
			Migh		
		F		e	

Residential and Office/Leisure building

Areas:	
Upper Floor	4
	3
Lower Floor	3
	3
	7, 74

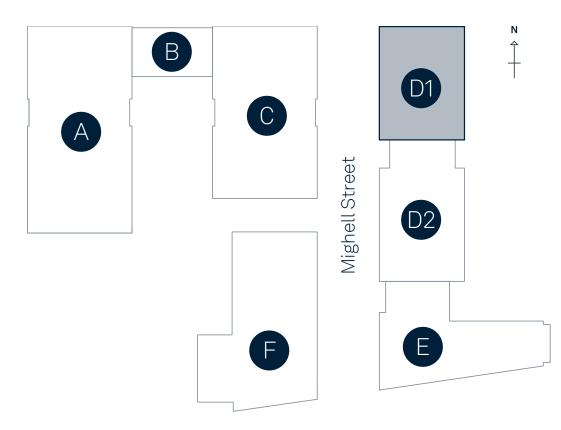
Upper Floor	З,
Lower Floor	З,
(*Structural Slab Level to Concrete So	offit)





42 Mighell Street Block D — Unit D1a

Residential and Leisure building



Area:

D1a Ground Floor

Floor to Ceiling Height:

	D1a	З,
((*Structural Slab Level to C	oncrete Soffit)



Ground Floor

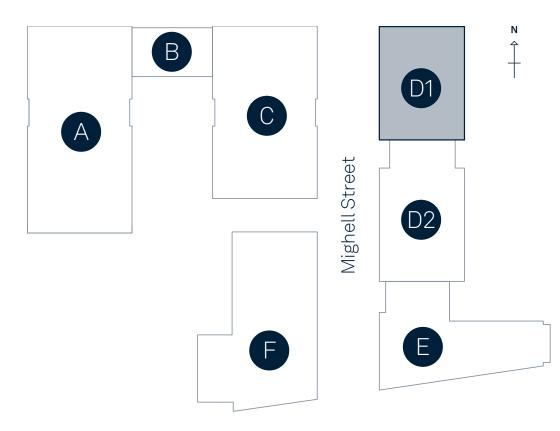


1,023ft² 95m²

,200mm

42 Mighell Street Block D — Unit D1b

Residential and Leisure building



Area:

D1b Ground Floor

Floor to Ceiling Height:

D1b	З,
(*Structural Slab Level to Concrete S	Soffit)



Ground Floor



646ft² 60m²

,200mm

42 Mighell Street Block D — Unit D1c

Residential and Leisure building

Area:	
D1c Ground Floor	24 23
D1c Lower Ground Floor	4, 42

Floor to Ceiling Height:

D1c Ground Floor	3,2
D1c Lower Ground	3,2
(*Structural Slab Level to	Concr

2,350mm

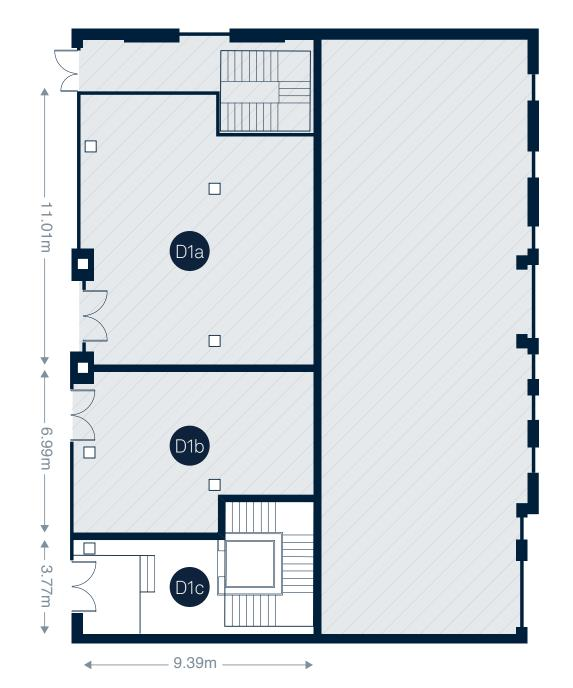
(in hashed Southern section)



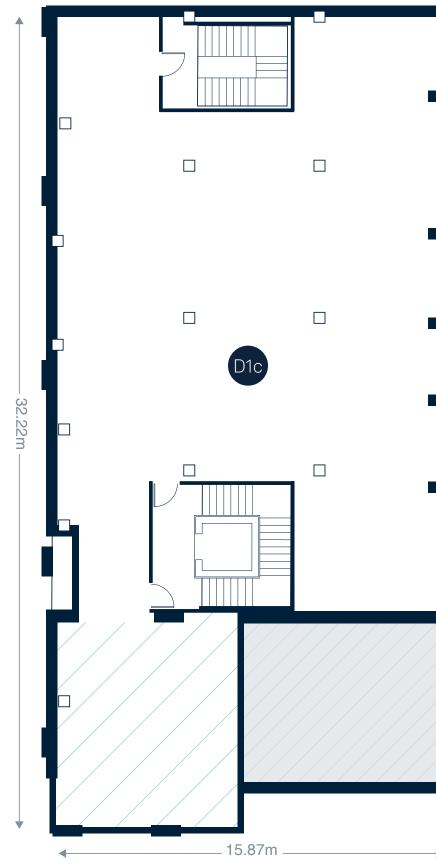
48ft² 3m² ,585ft² 26m²

,200mm ,250mm crete Soffit)

Ground Floor



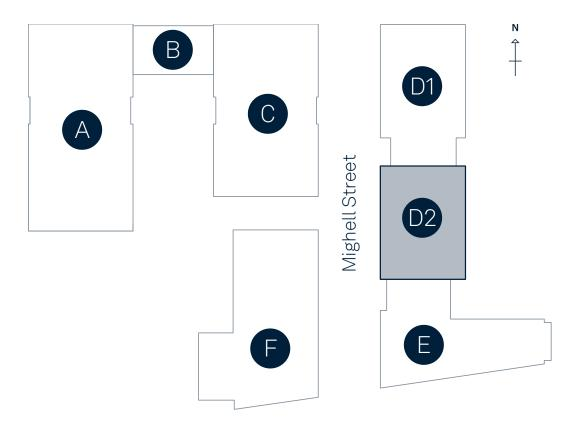
Lower Ground Floor





42 Mighell Street Block D — Unit D2

Residential and Leisure building



Area:

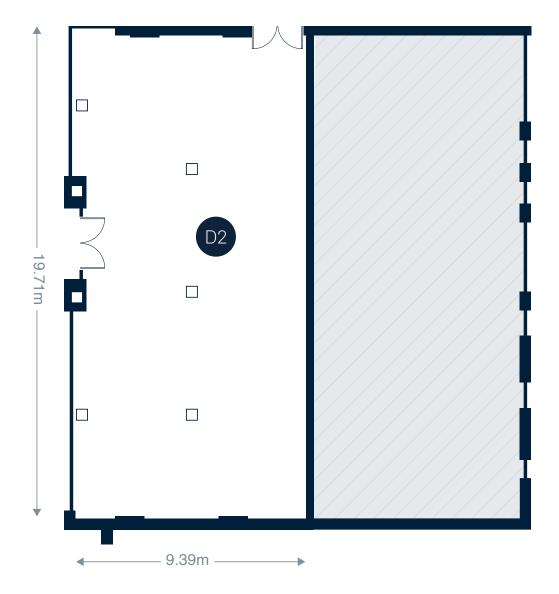
D2 Ground Floor

Floor to Ceiling Height:

D2	4,0
(*Structural Slab	Level to Concrete Soffit)



Ground Floor



1,970ft² 183m²

,095mm